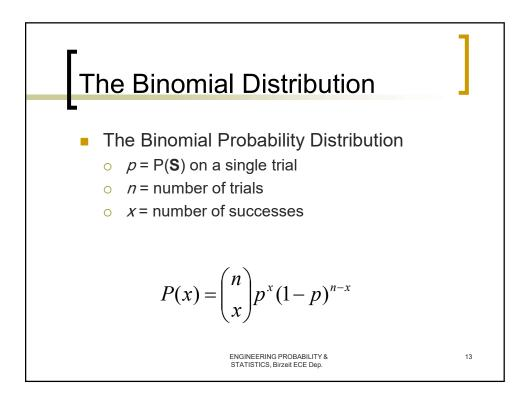
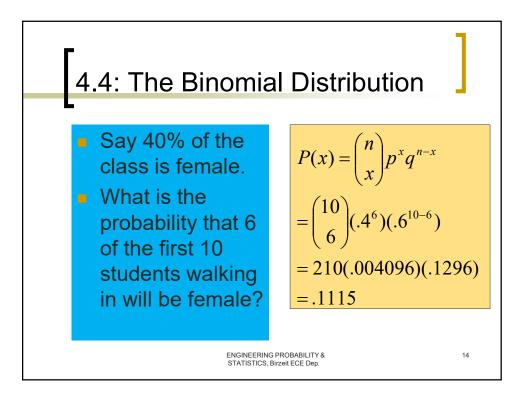
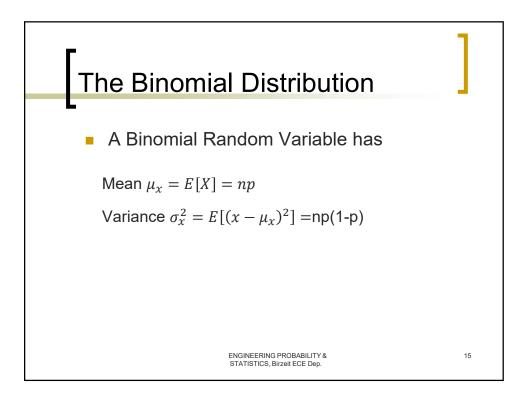
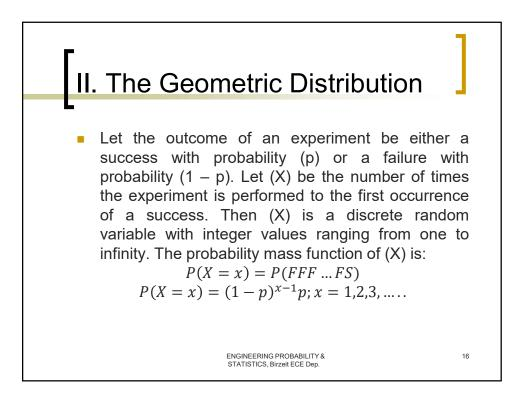


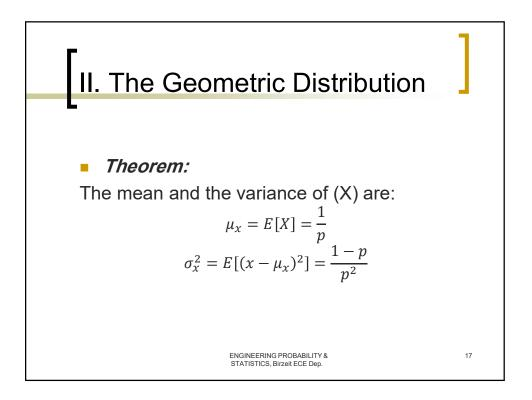
The Binomial Distribution			
Results of 3 flips	Probability	Combined	Summary
ННН	(<i>p</i>)(<i>p</i>)(<i>p</i>)	<i>p</i> ³	(1)p ³ q ⁰
HHT	(p)(p)(q)	p²q	
НТН	(p)(q)(p)	p²q	$(3)p^2q^1$
ТНН	(q)(p)(p)	p²q	
HTT	(p)(q)(q)	pq²	
ТНТ	(q)(p)(q)	pq²	(3)p ¹ q ²
TTH	(q)(q)(p)	pq²	
ТТТ	(q)(q)(q)	<i>q</i> ³	(1)p ⁰ q ³
ENGINEERING PROBABILITY & 12 STATISTICS, Birzeit ECE Dep.			

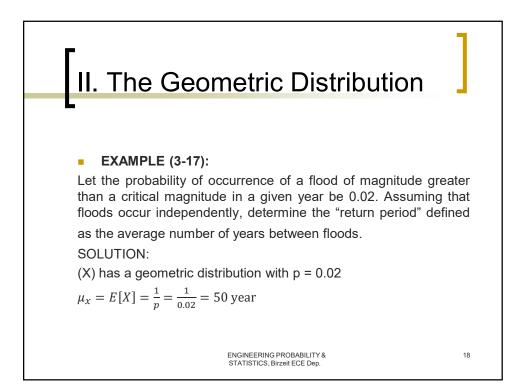


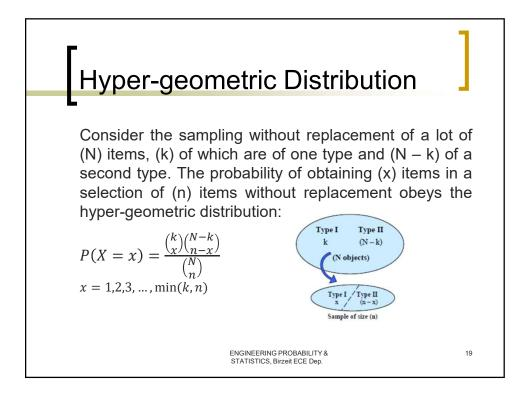


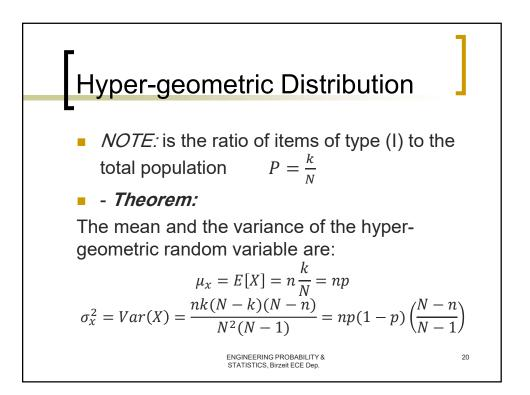


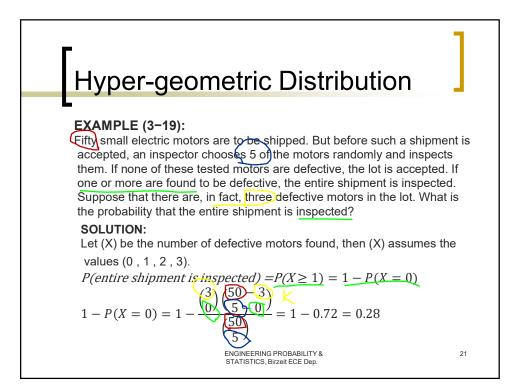


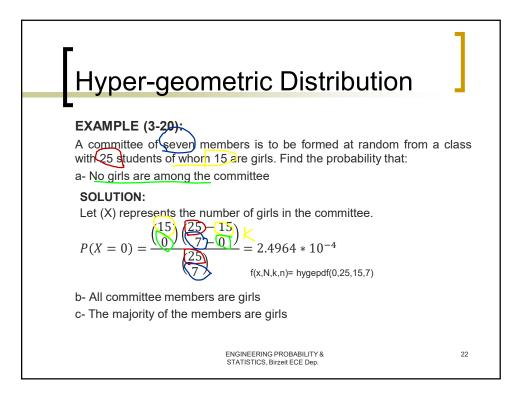


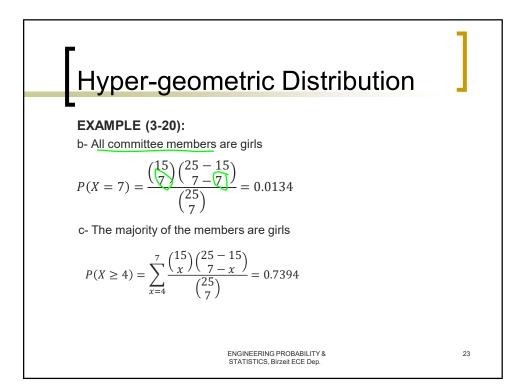


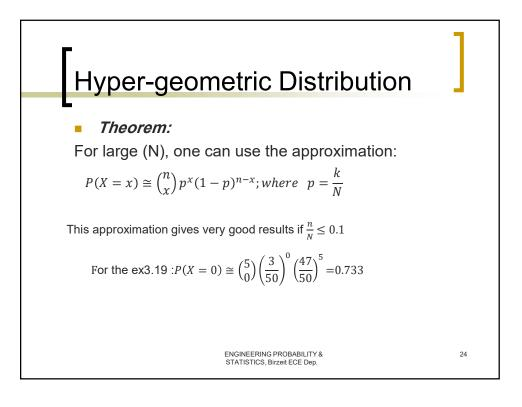










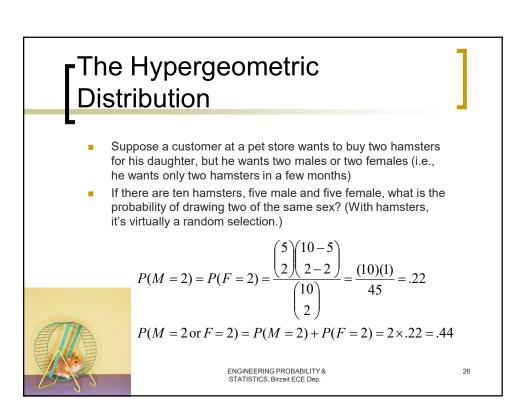


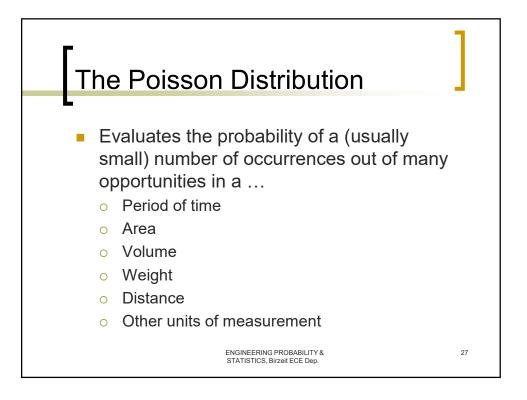


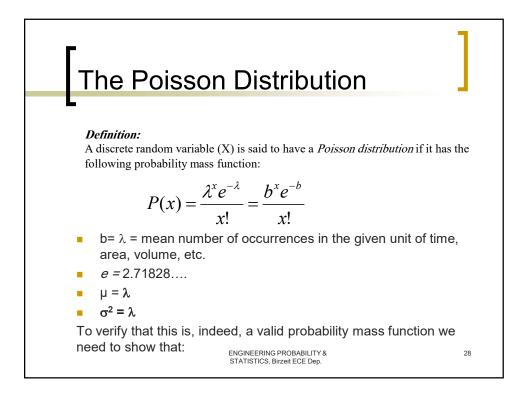
- In the binomial situation, each trial was independent.
 - Drawing cards from a deck and replacing the drawn card each time
- If the card is *not* replaced, each trial depends on the previous trial(s).
 - The hypergeometric distribution can be used in this case.

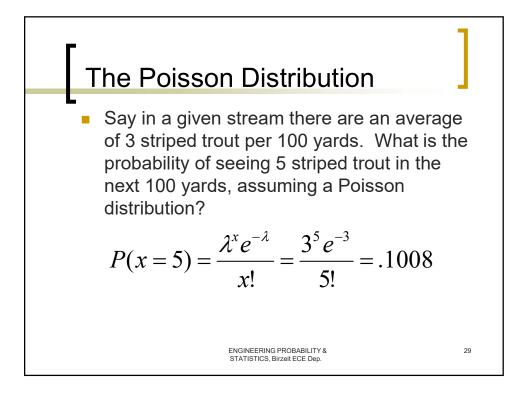
ENGINEERING PROBABILITY &

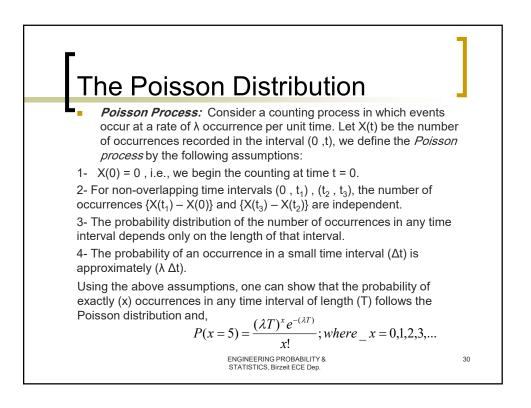
STATISTICS, Birzeit ECE Dep

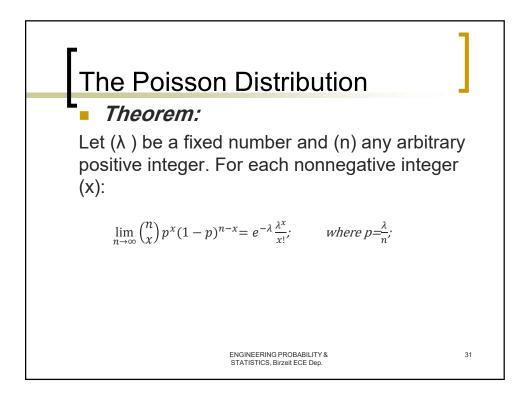


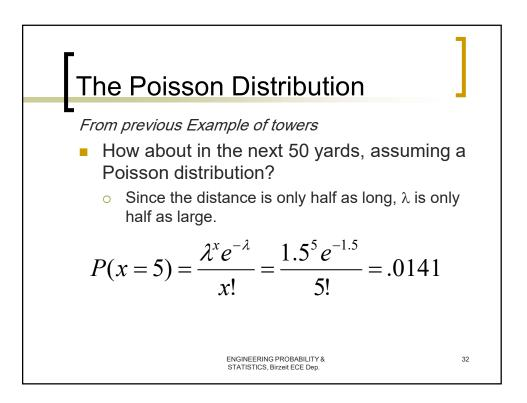


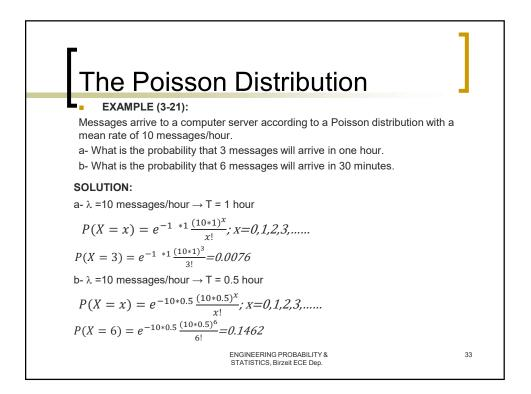


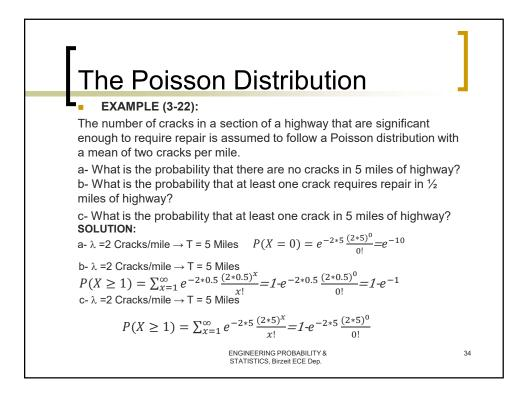


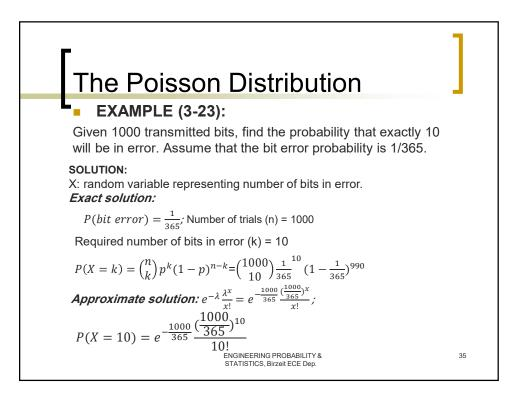


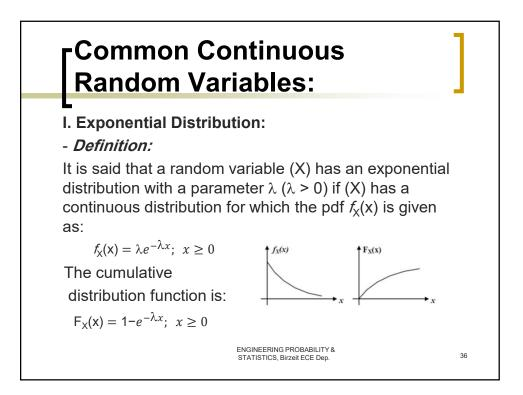


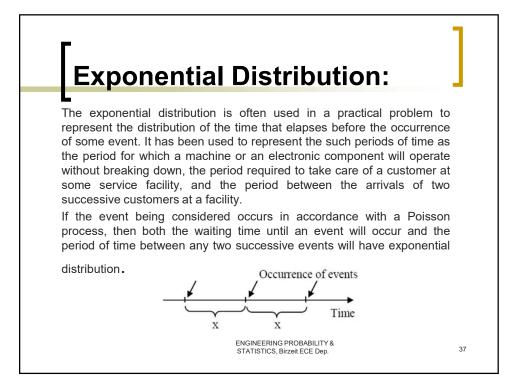


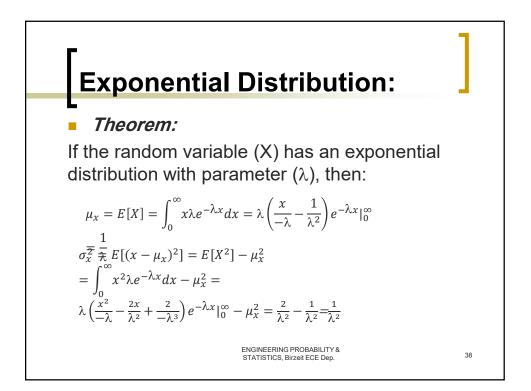












Distribution:

Exercise

The number of telephone calls that arrive at a certain office is modeled by a Poisson random variable. Assume that on the average there are five calls per hour.

a. What is the average (mean) time between phone calls?

b. What is the probability that at least 30 minutes will pass without receiving any phone call?

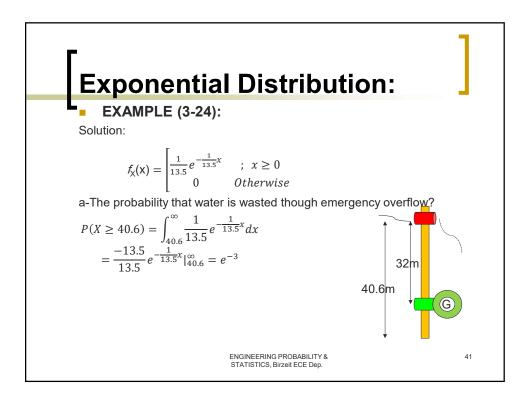
c. What is the probability that there are exactly three calls in an observation interval of two consecutive hours?

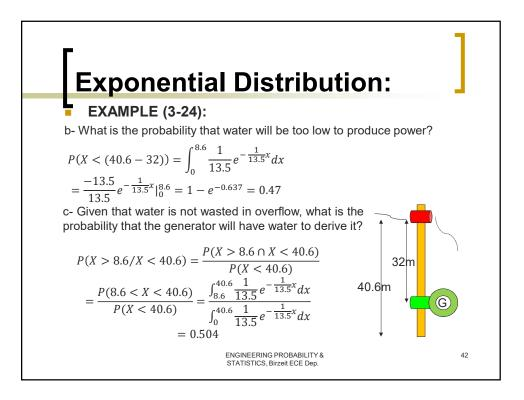
d. What is the probability that there is exactly one call in the first hour and exactly two calls in the second hour of a two-hour observation interval?

ENGINEERING PROBABILITY & STATISTICS, Birzeit ECE Dep.

39

Exponential Distribution: EXAMPLE (3-24): Suppose that the depth of water, measured in meters, behind a dam is described by an exponential random variable with pdf: $f_{\mathsf{X}}(\mathsf{x}) = \begin{bmatrix} \lambda e^{-\lambda x} & ; \ x \geq 0 \\ 0 & Otherwise \end{bmatrix}$ There is an emergency overflow at the top of the dam that prevents the depth from exceeding 40.6 m. There is a pipe placed 32.0 m below the overflow that feeds water to a hydroelectric generator (turbine). a- What is the probability that water is wasted though emergency overflow? b- What is the probability that water will be too low to produce power? c- Given that water is not wasted in overflow, what is the probability that the generator will have water to derive it? ENGINEERING PROBABILITY & 40 STATISTICS, Birzeit ECE Dep.





Common Continuous Random Variables:

II. Rayleigh Distribution:

The Rayleigh density and distribution functions are:

$$f_{\mathsf{X}}(\mathsf{x}) = \frac{2}{\lambda} x e^{-\frac{x^2}{\lambda}}; \ x \ge 0$$

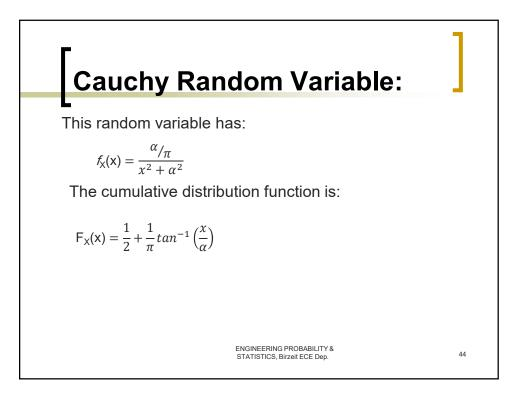
The cumulative distribution function is: r^{2}

$$F_{X}(x) = 1 - e^{-\frac{\pi}{\lambda}}; \ x \ge 0$$

The Rayleigh pdf describes the envelope of white noise when passed through a band pass filter. It is used in the analysis of errors in various measurement systems.

Theorem:
$$\mu_x = E[X] = \sqrt{\frac{\pi\lambda}{4}}; \sigma_x^2 = E[(x - \mu_x)^2] = \frac{\lambda(4 - \pi)}{4}$$

ENGINEERING PROBABILITY & STATISTICS, Birzeit ECE Dep.



Gaussian (Normal)

Definition:

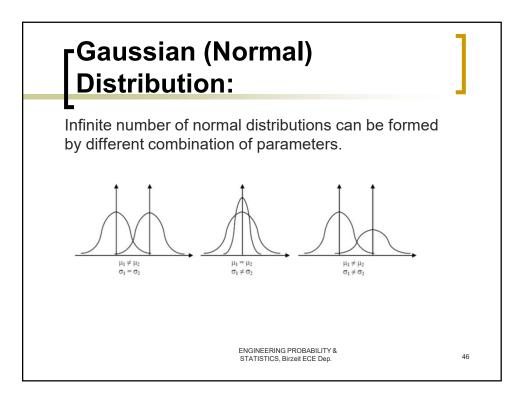
A random variable (X) with pdf:

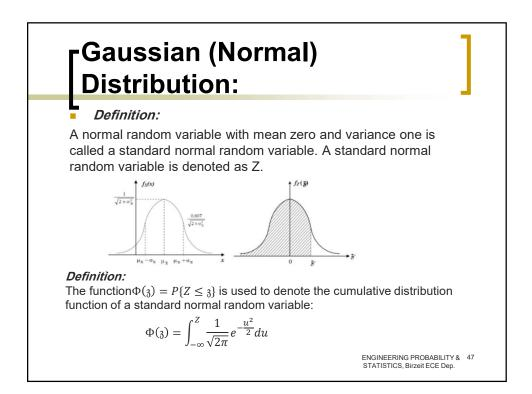
$$f_{X}(\mathbf{x}) = \frac{1}{\sqrt{2\pi\sigma_{x}^{2}}}e^{-\frac{(x-\mu_{x})^{2}}{2\sigma_{x}^{2}}}; -\infty < x < \infty$$

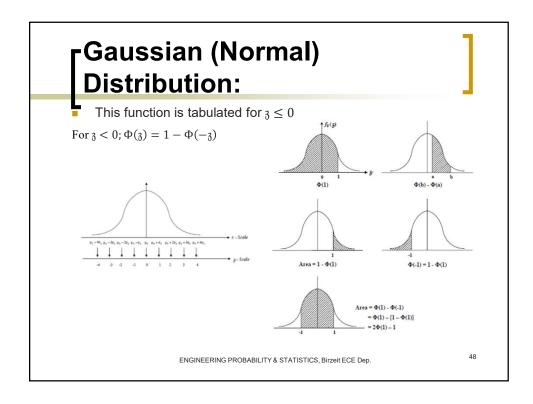
has a normal distribution with parameters μ_x and σ_x^2 where $-\infty < x < \infty$ and $\sigma_x^2 \le 0$, Furthermore:

 $E[X] = \mu_x; Var(x) = E[(x - \mu_x)^2] = \sigma_x^2$

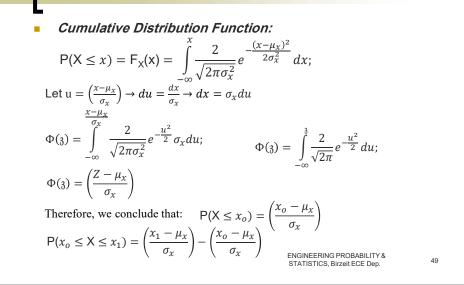
ENGINEERING PROBABILITY & STATISTICS, Birzeit ECE Dep.

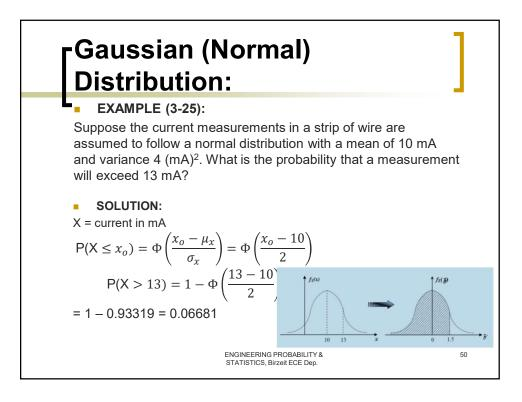






Gaussian (Normal)







EXAMPLE (3-26):

The diameter of a shaft in an optical storage drive is normally distributed with mean 0.25 inch and standard deviation of 0.0005 inch. The specifications on the shaft are 0.25 ± 0.0015 inch. What proportion of shafts conforms to specifications?

